

a

Multi-Point Measurement











Multi-Point Algorithm

A lot of Multi-Point algorithms use averaging methods:

- Only relevant to estimate the average energy of the acoustic system (the phase is not considered).
- Unable to estimate the transient response of the loudspeakers and the behaviour of the room.

Trinnov's approach to Multi-Point measurement:

- Do not combine measurements into a single measurement supposedly representative of the global behaviour of the loudspeakers in the room.
- Implements algorithms that compute filters that achieve the best possible improvment for frequency and phase responses while considering every single measurement point.



Why Multi-Point?

- The purpose is not only to optimize a wider area but also to get more information from measurements and increase reliability by taking differences occuring in the listening area into consideration.
- At some frequencies, the different positions may show big differences and eventually cancel each other.
- As a consequence, it is strongly recommended to always compare both the different positions measurements and the resulting filters to make sure it does not result in null filters.



Fondamental Rules

There are no rules.

- Multi-point is not better than single-point measurement, it all depends on the goal.
- The compromise consists in choosing what's best between an optimum correction for a single point and a smoothed correction for a wider area.



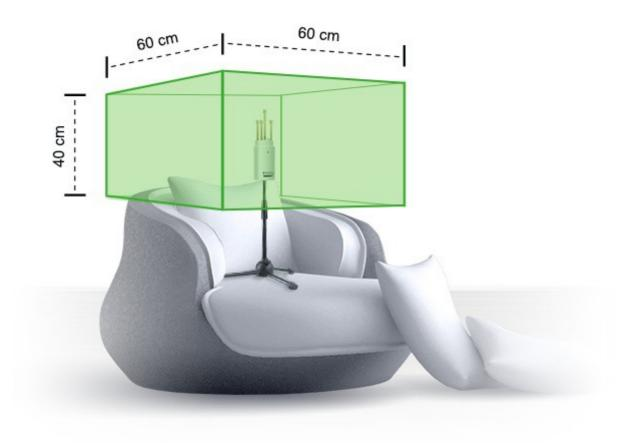
Fondamental Rules

The Optimizer graphs are your friends.

- The result is difficult to apprehend without objective information such as graphs.
- Analysing multi-point measurement helps to arbitrate.



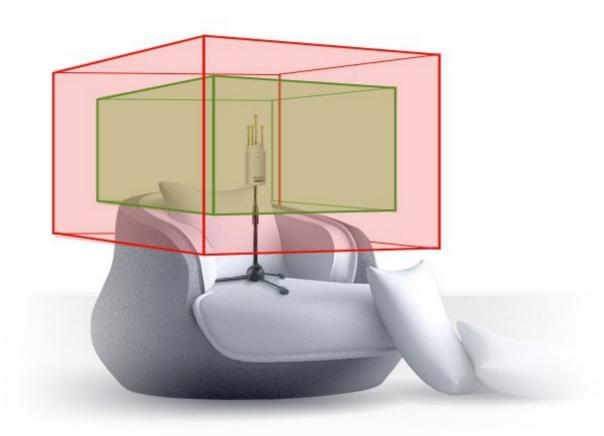
Single position in Small/Large rooms



- Additional measurements can be made aside, at the front, at the back and above reference points.
- Depending on the dimensions of the room, the size of the cube/sphere can vary from 40 to 80 cm wide.



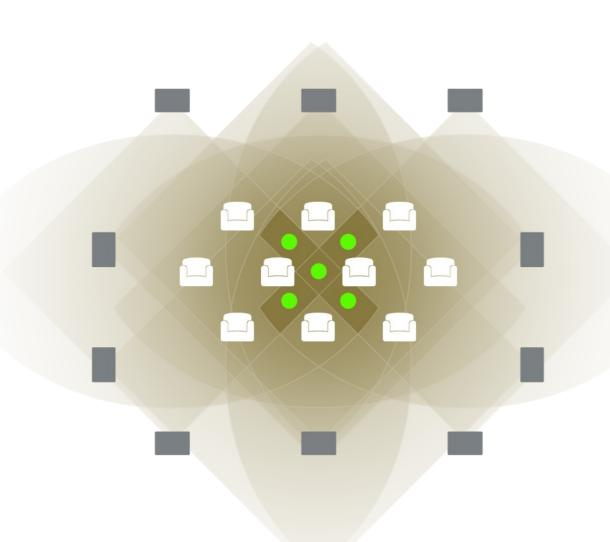
Single position in Small/Large rooms



- Beyond a certain limit, the multipoint becomes irrelevant.
- Make sure there is no obstacle between the speaker and the microphone as you move the measurement position.



Multiple positions in Small/Large rooms



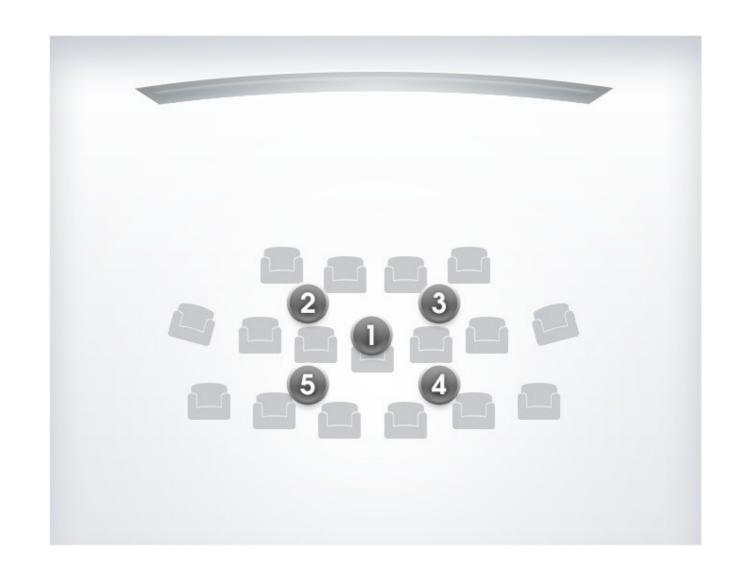
Conceptual representation

- The most relevant positions are within the area covered by every speakers.
- Enlarging the measurement zone beyond this area can be irrelevant.



Multiple Position in Large Rooms

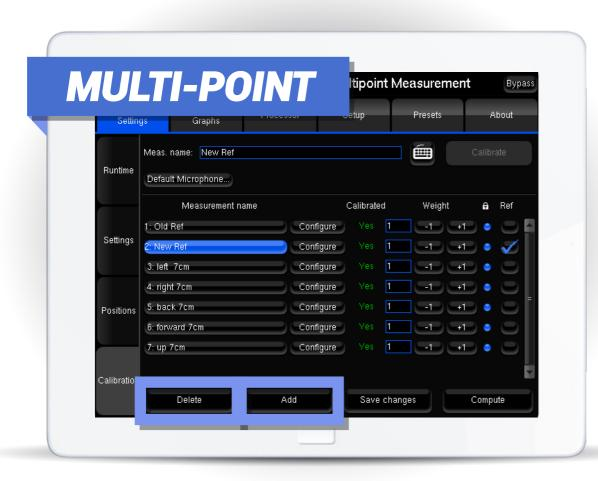
- In large rooms, the purpose of multipoint calibration is to optimise a wider area.
- The same rule as for small rooms applies: the risk of cancellation increases with the size of the measurement area.







Sequential Multi-Point Measurement



- Multi-point measurement can be performed sequentially using the same microphone.
- Adjust the number of measurement by using the Add and Delete buttons.
- Run calibrations until all status are « Yes ».
- Measurements can be renamed.





Multi-Microphone Measurement



- Instead of sequential procedure, the system allows a single multimicrophone measurement (Calibration kit provided for commercial cinemas only).
- From the Calibration page, the Configure button displays this page.



Multi-Point Measurement Weighting



- The Multi-Point engine allows to emphasis the point of your choice by affecting weights to each measurement.
- Instead of deleting a position, you can set a 0 weight to exclude a measurement from the calculation.



Multi-Point Measurement Weighting



- In this example, the Reference position has the same weight as the other points altogether.
- In total, the measurement information of the reference point will be considered for 50 % of the computation (5/10).